Electronics

OP123, OP124, OP223, OP224

Features:

- Hermetically sealed package
- Mechanically and spectrally matched to other OPTEK devices
- Designed for direct mount to PCBoard



Description:

Each **OP123** and **OP124** device is a 935 nanometer (nm) high intensity gallium arsenide infrared emitting diode (GaAs), mounted in a miniature hermetically sealed "pill" package with an enhanced temperature range and a high power output. These devices are designed for direct mounting to PCBoards.

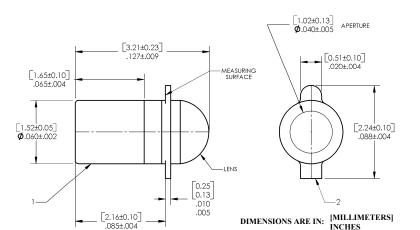
Each **OP223** and **OP224** device is an 890 nm gallium aluminum arsenide infrared emitting diode (GaAlAs), mounted in a hermetically sealed "pill" package with an enhanced temperature range and a narrow irradiance pattern that provides high on-axis intensity for excellent coupling efficiency. These devices offer significantly higher power output than GaAs at equivalent drive currents and have a wavelength that is matched to silicon's peak response. Their small package size permits high device density mounting.

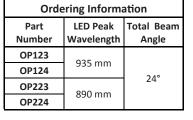
All these LEDs are mechanically and spectrally matched to the OP300 series, OP600 series and OP640 series devices.

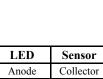
<u>Please refer to Application Bulletins 208 and 210 for additional design information and reliability (degradation) data, and to Application Bulletin 202 for pill-type soldering to PCBoard.</u>

Applications:

- Non-contact reflective object sensor
- Assembly line automation
- Machine automation
- Machine safety
- End of travel sensor
- Door sensor







Emitter

Cathode



Pin#

2



OP123, OP124, OP223, OP224

Electrical Specifications

Absolute	Maximum Ratings (T _A = 25° C unless oth	nerwise	noted)				
Storage Temperature Range						-65°C to +150°C	
Operating Temperature Range							-65°C to +125°C
Reverse Voltage							2.0 V
Continuous Forward Current							100 mA
Peak Forward Current (2µs pulse with 0.1% duty cycle)							1.0 A
Lead Soldering Temperature [1/16 inch (1.6 mm) from case for 5 seconds with soldering iron]							260° C ⁽¹⁾⁽²⁾
Power Dissipation							150 mW ⁽³⁾
Electrica	I Characteristics (T _A = 25° C unless otherw	vise no	ted)				
SYMBOL	PARAMETER	MIN	ТҮР	MAX	UNITS	TEST CONDITIONS	
Input Die	ode						
E _{E (APT)} ⁽³⁾	Apertured Radiant Incidence OP123 OP124 OP223 OP224	0.40 1.00 1.00 3.50	- - -	- - -	mW/cm²	I _F = 50 mA ⁽⁴⁾	
V_{F}	Forward Voltage OP123 OP124	- -	-	1.50 1.80	V	I _F = 50 mA	
I_{R}	Reverse Current	-	-	100	μА	V _R = 2.0 V	
λ_{P}	Wavelength at Peak Emission OP123, OP124 OP223, OP224	- -	935 890		nm	I _F = 50 mA I _F = 10 mA	
В	Spectral Bandwidth between Half Power Points OP123, OP124 OP223, OP224	-	50 80	-	nm	I _F = 50 mA I _F = 10 mA	
$\Delta\lambda_{\scriptscriptstyle P}/\Delta T$	Spectral Shift with Temperature OP123, OP124 OP223, OP224	- -	+0.30 +0.18		nm/°C	I _F = Constant	
θ_{HP}	Emission Angle at Half Power Points	-	24	-	Degree	I _F = 50 mA	
t _r	Output Rise Time OP123, OP124 OP223, OP224	- -	1000 500	-	ns	I _{F(PK)} =100 mA, D.C.=10.0 %	PW=10 µs, and
t _f	Output Fall Time OP123, OP124 OP223, OP224	-	500 250	-	ns	I _{F(PK)} =100 mA, D.C.=10.0 %	PW=10 μs, and

Notes:

- 1. Refer to Application Bulletin 202 which reviews proper soldering techniques for pill-type devices.
- 2. No clean or low solids. RMA flux is recommended. Duration can be extended to 10 seconds maximum when flow soldering.
- 3. Derate linearly 1.50 mW/° C above 25° C.
- For OP123, OP124, OP223 and OP224, E_{E(APT)} is a measurement using a 0.031" (0.787 mm) diameter apertured sensor placed 0.50" (12.7 mm) from the measuring surface. E_{E(APT)} is not necessarily uniform within the measured area.

General Note

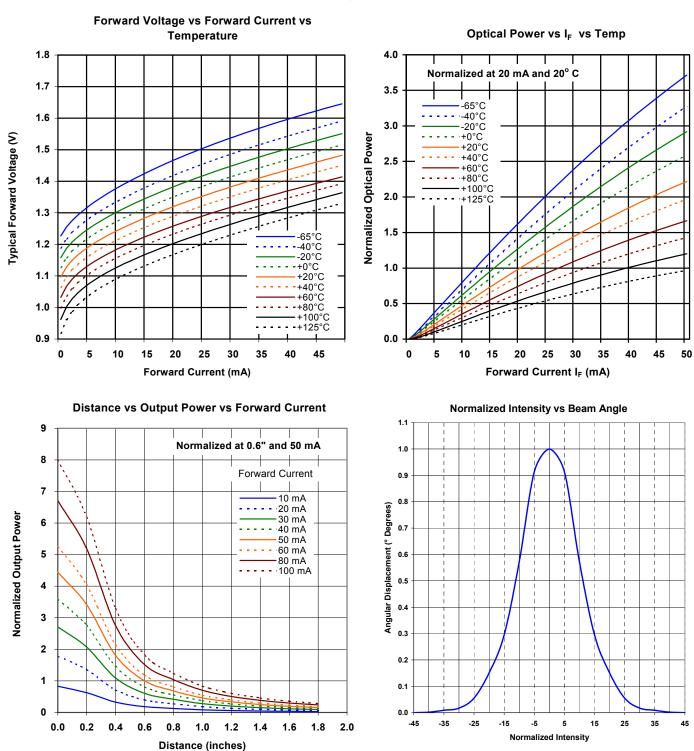
Issue B 07/2016 Page 2



OP123, OP124, OP223, OP224

Performance

OP123, OP124



General Note

TT Electronics reserves the right to make changes in product specification without notice or liability. All information is subject to TT Electronics' own data and is considered accurate at time of going to print.

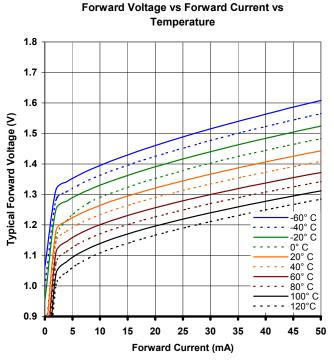
OPTEK Technology, Inc. 1645 Wallace Drive, Carrollton, TX 75006lPh: +1 972 323 2200 www.optekinc.com | www.ttelectronics.com

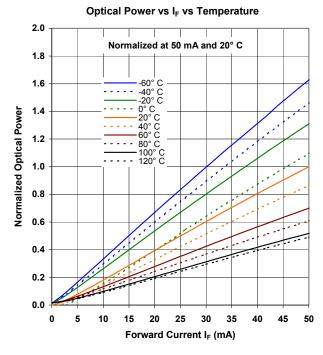


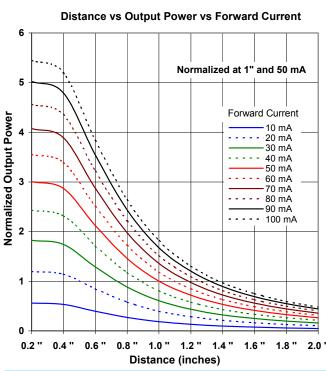
OP123, OP124, OP223, OP224

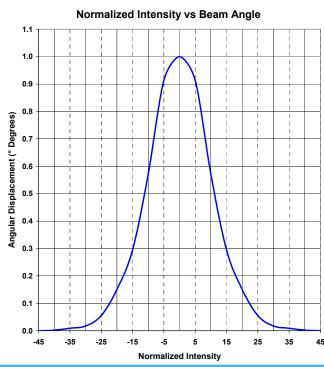
Performance

OP223, OP224









General Note

TT Electronics reserves the right to make changes in product specification without notice or liability. All information is subject to TT Electronics' own data and is considered accurate at time of going to print.