Multi output SAW Oscillator (MOSO)

OUTPUT: HCSL

MG7050HAN

Feature

•Ultra Low jitter : 0.3 ps Max.

•2 or 4 outputs and it is able to reduce fan-out buffers
•Frequency range
•Supply voltage
•External dimensions
•Output
is able to reduce fan-out buffers
2.0 MHz to 200 MHz
2.5 V / 3.3 V
•External dimensions
• 7.0 × 5.0 × 1.6 mm
•Output
• HCSL (2 or 4 outputs)

•Output impedance select by ZSEL

Application

GbE, Fiber Channel, SAS, PCI express





Product Number (please contact us) X1M000431xxxx00





Actual size



Specifications (characteristics)

Item	Symbol	Specifications		Conditions / Remarks	
Output fraguency range fo		100 MHz to 200 MHz		Please contact us about available frequencies.	
Output frequency range	fo	100 MHz, 125 MHz, 156.25 MHz, 200 MHz		Standard frequency	
Supply voltage	Vcc	D: 2.5 V ± 0.125 V C: 3.3 V ± 0.33 V		Vcc,Vcc1 and Vcc2 need same voltage	
Storage temperature	T_stg	-55 °C to +125 °C		Store as bare product after packing	
Operating temperature	T_use	A: 0 °C to +70 °C, B: -20 °C to +70 °C D: -5 °C to +85 °C			
Frequency tolerance *1	f_tol	J: ±50 × 10 ⁻⁶ , L: ±100 × 10 ⁻⁶			
Current consumption	Icc	55 mA Typ., 84 mA Max.	60 mA Typ., 90 mA Max.	2-outputs	OE=Vcc, with L_HCSL
Current consumption	icc	95 mA Typ., 128 mA Max.	100 mA Typ., 136 mA Max.	4-outputs	
Disable current	I dis	11 mA Typ., 23 mA Max.	12 mA Typ., 25 mA Max.	2-outputs	OE=GND
Disable current	i_uis	15 mA Typ., 28 mA Max.	16 mA Typ., 30 mA Max.	4-outputs	
Symmetry	SYM	45 % to 55 %		At outputs crossing point	
Output voltage	Voн	0.66 V to 0.85 V		DC characteristics	
Output voltage	Vol	-0.15 V to 0.15 V			
Output load condition	L_HCSL	50 Ω or 42.2 Ω , with C _L =2 pF, Rs=33 Ω or 27 Ω			
Input voltage	ViH	70% V _{CC} Min.		OF and 70FL terminals	
input voitage	VIL	30% V	cc Max.	OE and ZSEL terminals	
Rise / Fall skew rate	Rr/Rf	1 V/ns t	o 4 V/ns	Between -0.15 V and 0.15 V of differential output.	
Start-up time	t_str	5 ms Typ., 10 ms Max.		Time at minimum supply voltage to be 0 s	
	tpJ	0.19 ps Typ.	0.16 ps Typ.	fo=100 MHz	Offset frequency: 12 kHz to 20 MHz
Phase Jitter		0.18 ps Typ.	0.15 ps Typ.	f0=125 MHz	
		0.16 ps Typ.	0.13 ps Typ.	fo=156.25 MHz	
		0.14 ps Typ.	0.12 ps Typ.	fo=200 MHz	
	0.3 ps Max.				
Skew	t_skew	20 ps Typ., 50 ps Max.		ZSEL=H	
Aging	f_age	N: ±10 × 10 ⁻⁶ / year Max.		First year	+25 °C, V _{CC} =2.5 V, 3.3 V
7.9.19		A: Included in Frequency tolerance *2		10 years	'S 723 0, VCC-2.3 V, 3.3 V

^{*1} Frequency tolerance includes initial frequency tolerance, temperature variation, supply voltage change and reflow drift.

Product Name (Standard form)

 (⑦⑧⑨:JDA, JBA are not available)

①Model

②Output (H: HCSL)

3Frequency

⑤"A": Fixed

Supply voltage

⑦Frequency tolerance

®Operating temperature

Supply voltage		
O	3.3 V Typ.	
D	2.5 V Typ.	

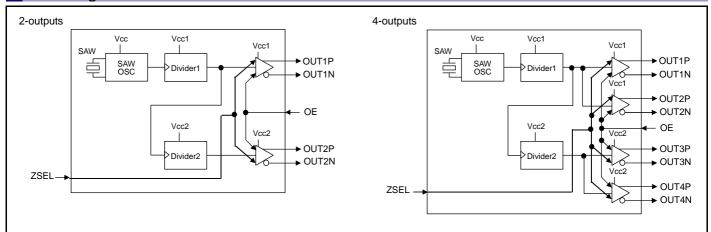
⑦Frequency tolerance		
J	±50 × 10 ⁻⁶	
L	±100 × 10 ⁻⁶	

®Operating temp.			
Α	0 to +70℃		
В	-20 to +70℃		
D	-5 to +85℃		

Α	Frequency tolerance include aging		
N	Frequency tolerance exclude aging		

^{*2 &}quot;A" is not acceptable when Frequency tolerance is "J" and Operating temperature is "B" or "D".

Block diagram



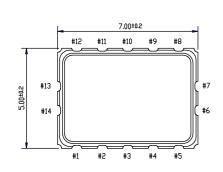
ZSEL function

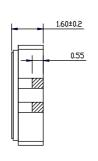
		Output line Differential Zo	HCSL load L_HCSL	Shunt resistor Rs
ZSEL	Н	100 Ω	50 Ω	33 Ω
	L	85 Ω	42.2 Ω	27 Ω

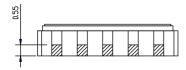
External dimensions

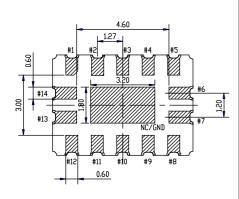
(Unit :mm)

Footprint (Recommended) (Unit :mm)



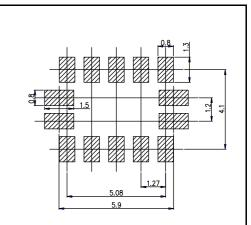






OE pin = "H": Specified frequency output. OE pin = "L": Output is high impedance #14 is connected to the cover.

Pin	Connection		
FIII	2-outputs	4-outputs	
1	Vcc1		
2	GND	OUT1P	
3	OUT1P	OUT1N	
4	OUT1N	OUT2P	
5	GND	OUT2N	
6	ZSEL		
7	OE		
8	GND	OUT3N	
9	OUT2N	OUT3P	
10	OUT2P	OUT4N	
11	GND	OUT4P	
12	Vcc2		
13	Vcc		
14	GND		



To maintain stable operation, provide a 0.01 μ F to 0.1 μ F by-pass capacitor at a location as near as possible to the power source terminal of the crystal product (between V_{CC}, V_{CC}1, V_{CC}2 - GND).

PROMOTION OF ENVIRONMENTAL MANAGEMENT SYSTEM CONFORMING TO INTERNATIONAL STANDARDS

At Seiko Epson, all environmental initiatives operate under the Plan-Do-Check-Action (PDCA) cycle designed to achieve continuous improvements. The environmental management system (EMS) operates under the ISO 14001 environmental management standard.

All of our major manufacturing and non-manufacturing sites, in Japan and overseas, completed the acquisition of ISO 14001 certification.

ISO 14000 is an international standard for environmental management that was established by the International Standards Organization in 1996 against the background of growing concern regarding global warming, destruction of the ozone layer, and global deforestation.

WORKING FOR HIGH QUALITY

In order provide high quality and reliable products and services than meet customer needs,

Seiko Epson made early efforts towards obtaining ISO9000 series certification and has acquired ISO9001 for all business establishments in Japan and abroad. We have also acquired ISO/TS 16949 certification that is requested strongly by major automotive manufacturers as standard.

ISO/TS16949 is the international standard that added the sector-specific supplemental requirements for automotive industry based on ISO9001.

Explanation of the mark that are using it for the catalog



►Pb free.



- ► Complies with EU RoHS directive.
 - *About the products without the Pb-free mark.

 Contains Pb in products exempted by EU RoHS directive.

 (Contains Pb in sealing glass, high melting temperature type solder or other.)



▶ Designed for automotive applications such as Car Multimedia, Body Electronics, Remote Keyless Entry etc.



 \blacktriangleright Designed for automotive applications related to driving safety (Engine Control Unit, Air Bag, ESC etc).

Notice

- This material is subject to change without notice.
- Any part of this material may not be reproduced or duplicated in any form or any means without the written permission of Seiko Epson.
- The information about applied circuitry, software, usage, etc. written in this material is intended for reference only. Seiko Epson does
 not assume any liability for the occurrence of infringing on any patent or copyright of a third party. This material does not authorize the
 licensing for any patent or intellectual copyrights.
- When exporting the products or technology described in this material, you should comply with the applicable export control laws and regulations and follow the procedures required by such laws and regulations.
- You are requested not to use the products (and any technical information furnished, if any) for the development and/or manufacture of
 weapon of mass destruction or for other military purposes. You are also requested that you would not make the products available to
 any third party who may use the products for such prohibited purposes.
- These products are intended for general use in electronic equipment. When using them in specific applications that require extremely high reliability, such as the applications stated below, you must obtain permission from Seiko Epson in advance.
 - / Space equipment (artificial satellites, rockets, etc.) / Transportation vehicles and related (automobiles, aircraft, trains, vessels, etc.) / Medical instruments to sustain life / Submarine transmitters / Power stations and related / Fire work equipment and security equipment / traffic control equipment / and others requiring equivalent reliability.
- · All brands or product names mentioned herein are trademarks and/or registered trademarks of their respective.